

BEPARTMENT OF DDD HUMAN SURVICE

Overview of the Minnesota Opioid Prescribing Guidelines

Julie Cunningham, PharmD, BCPP April 28, 2018

	jectives

- Describe the main prescribing points of the acute, post-acute and chronic pain guidelines
- Understand resources used in the guideline development
- Review measures and threshold for prescribing metrics

Disclaime

- \bullet The presenter has no financial conflicts of interest to declare.
- All sources where available have been credited.
- The presentation includes data on opioid prescribing within the Minnesota Health Care Programs. The data analysis was developed to guide discussion among the Opioid Prescribing Work Group members.
- These slides have been developed from the Minnesota Department of Human Services in collaboration with the Opioid Workgroup.

4/20/1

Minnesota Department of Human Services | mn.gov

\sim			Improvement Program	
	0110110		iminiravement erragisim	
$\overline{}$	pioiai	I COULDING	iniprovenient i rogium	(0111

- Developed based on input from Health Services Advisory Council and with support from health care community
- Authorized during the 2015 legislative session
- Does NOT apply to hospice or cancer-caused pain
- Expert, community advisory body convened to develop program components

Opioid Prescribing Work Group (OPWG)

- DHS issued notice to apply for members in June 2015
- OPWG membership categories provided in statute:
 - Physician, nurse practitioner, pharmacist, dentist

 - Non-physician health care professionals (2)
 Mental health professional
 Health plan medical director and health plan pharmacy director

 - Medical examiner
 Member of DHS Health Services Advisory Council
 - Consumer representatives (2) Law enforcement

 - MDH, DLI, DHS representatives (non-voting)

Where can MN stake a stand? New chronic use

- Goal: Develop a clinically useful outcome measure that would support quality improvement efforts to prevent chronic opioid use
- Definition: An enrollee who has not taken any opioids for 3 months (opioid naïve) before an index prescription, and then received more than a 45-day supply over the next 3 months
- Over 5,000 individuals per year

- Demographically:
 - On average older than other new opioid users

 - More likely to be female
 More likely to be white, although NA disproportionately represented
- Diagnostically:

 - Only 15% had cancer diagnosis
 Over 80% have mental health condition, substance use, or both
- Geographically: about 50% in the 7-county metro
- \bullet Nearly 75% of new chronic users received initial prescription in an outpatient setting

4/20/18

- · Critical time period to:
 - \bullet Assess patients for the presence of psychosocial factors that may predict transition to chronic opioid use
 - Cease opioid therapy for acute pain management
- Analysis of DHS claims data found that:
 - Among enrollees with \geq 45 days supply of opioids over a 90 day period \to 52% received at least 200 days of opioid therapy in the measurement year
 - Among enrollees with \geq 60 days supply of opioids over a 90 day period \rightarrow 58% received at least 200 days of opioid therapy in the measurement year

- Prevention
 - Acute and post-acute pain
 - In emergency departments and clinics
- Chronic pain management
 - Optimal dosing, access to non-opioid therapies, opportunities to taper
- Treatment for addiction
 - Expended MAT/OBOT

OPWG charged	with	recommending	the fo	llowing

- Common opioid prescribing protocols
 - Acute pain (0-4 days, up to 7 days following surgery)
 - Post-acute pain (up to 45 days)
 - Chronic pain (>45 days)
- Educational messages for prescribers to give to patients

4/20/1

Minnesota Department of Human Services | mn.gov/dhs

OPWG charge, continued

- Sentinel measures for each prescribing period
 - DHS will report data to enrolled providers (not public)
- Criteria for mandatory quality improvement among MHCP-enrolled providers
 - Criteria based on recommended sentinel measures for each prescribing period
 - Outliers develop and report QI to DHS
- Criteria for terminating providers from MHCP

4/20/18

Minnesota Department of Human Services | mn.gov/dhs

MN Opioid Prescribing Guidelines: Process

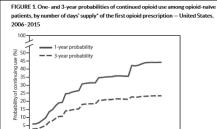
- Workgroup used the following as starting points:
 - Institute for Clinical Systems Improvement Pain Health Care Guideline (2016)
 - CDC Guideline for Opioid Prescribing for Chronic Pain (2016)
 - VA/DoD Pain Clinical Practice Guideline (2016)
 - Washington State Agency Medical Directors Group (2015)
- Reviewed other current literature on opioid prescribing
- Consensus based discussion of existing recommendations and evidence, expertise, patient safety, ease or burden of implementation
- Recommendations available: http://gov.state.mn/opwg

4/20/18

Minnesota Department of Human Services | mn.gov/dhs

- 1. Prescribe the lowest effective dose and duration of opioid analgesia when indicated for acute pain. Clinicians should reduce variation in opioid prescribing for acute pain.
- 2. The post-acute pain period (up to 45 days following an acute event) is the critical timeframe to halt the progression to chronic opioid use. Clinicians should increase assessment of the biopsychosocial factors associated with opioid-related harm and chronic use during this period.

Probability of continued opioids depending on initial total number of days supply



20 25

Days' supply of first opioid prescription

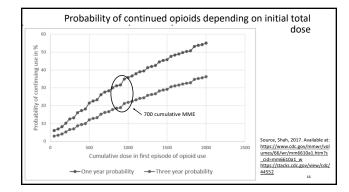
30 35

Source: Shah A, Hayes CI,
Martin BC. Characteristics of
initial opioid prescription
episodes and linkelihood of
long-term opioid use
United States, 2006-2015.
MMWR Morb Mortal Wkly
Rep 2017;66(1):265-269.
Available at:
https://www.cdc.gov/mmwr/
volumes/66/wr/mm6610a1.
htm

Probability of continued opioids depending on initial total number of scripts $FIGURE\ 2. One- and\ 3-year\ probabilities\ of\ continued\ opioid\ use\ among\ opioid-naive\ patients,\ by\ number\ of\ prescriptions^*\ in\ the\ first\ episode\ of\ opioid\ use\ -United\ States,\ 2006-2015$

 1-year probability 70 **-**60 **-**50 **-**40-30-20-No. of prescriptions in first episode of opioid use

Source: Shah, 2017. Available at: https://www.cdc.gov/m mwr/volumes/66/wr/m m6610a1.htm



Morphine Milligram Equivalence (MME)

- Total MME: The total MME of a single prescription
 - 15 tablets of Hydrocodone 5 mg
 - (Hydrocodone 5 mg)*(15 tablets)*(Conversion factor: 1) = 75 MME
- Cumulative morphine milligram equivalence: MME exposure over a period of time or treatment interval
 - Patient's first Rx is 30 tablets of Oxycodone HCL 5 mg = 225 MME (to
 - Patient's second Rx is 10 tablets of Oxycodone HCL 5 mg = 75 MME (total)
 - Cumulative MME exposure: 225 MME + 75 MME = **300 cumulative MME**

4/20/18

Minnesota Department of Human Services | mn.gov/dhs

New persistent opioid use after minor and major surgical procedures in US adults

Brummett et al. JAMA Surg June 2017

Key Points

Question: What is the incidence of new persistent opioid use after surgery?

<u>Findings</u>: In this population-based study of 36,177 surgical patients, the incidence of new persistent opioid use after surgical procedures was 5.9% to 6.5% and did not differ between major and minor surgical procedures.

<u>Meaning</u>: New persistent opioid use is more common than previously reported and can be considered one of the most common complications after elective surgery.

4/20/1

Minnesota Department of Human Services | mn.gov/dhs

_			
_			

Wide variation and overprescription of opioids after elective surgery.	
Thiels et al. Ann Surg October 2017	
1. Patients given > 300 MME post-operative	
2. Wide variability between procedures, providers, and medical	
centers 3. Increased initial quantity did not decrease chance of refills	
5. Increased initial qualities did not decrease chance of refins	
4/20/18 Minnesota Department of Human Services mn.gov/dhs 19	
Key Clinical Points from the Opioid Prescribing Recommendations: Acute Pain Interval	
Avoid prescribing more than 100 MME of low-dose, short-acting opioids. Limit	
the entire prescription to 100 morphine milligram equivalents (MME) (not 100 MME per day).	
Prescribe no more opioids than will be needed for initial tissue recovery following more extensive surgical procedures and traumatic injury. Limit the	-
initial acute prescription to no more than seven days or up to 200 MME, unless circumstances clearly warrant additional opioid therapy. Certain	
surgical procedures may require additional pain management (e.g., total joint replacement, major spine surgery).	
Check the Prescription Monitoring Program (PMP) to review the patient's	
prescribing history whenever prescribing an opioid for acute pain. 470/18 Minosota Department of Human Services magor/dhs 20	
Key Clinical Points from the Opioid Prescribing Recommendations: Post-Acute Pain Interval	
Assess and document risk factors for opioid-related harm and chronic use during the	
Post-acute pain phase, including depression, anxiety, substance abuse, fear avoidance, and pain catastrophizing. Refer to the Prescribing and Assessment Guide for the recommended risk assessments and screenings prior to prescribing additional opioids.	
Prescribe opioids in multiples of 7 days, with no more than 200 MME per 7 day period, and no more dispensed than the number of doses needed. Prescribing should be consistent with expected tissue healing. Plan for expected tapering early in this	
Avoid prescribing more than 700 cumulative MME during the post-acute pain	
 interval. Develop a referral network for mental health, substance use disorder, pain education, 	
and pain medicine.	

	_
Key principles, continued: Harm reduction	
The evidence to support chronic opioid analgesic therapy for	
chronic pain is insufficient at this time, but the evidence of harm is clear. Providers should avoid initiating chronic opioid therapy for	
new chronic pain patients, and carefully manage those who remain on medication.	
4/20/18 Minnesota Department of Human Services mn.gov/dns 22	
4/20/18 Minnesota Department of human Services mn.gov/dhs 22	
Key Clinical Points from the Opioid Prescribing Guidelines:	
Chronic Pain	
 Prescribe opioids at the lowest dose, with no more than 50 MME/day. Avoid increasing daily dosage to ≥ 90 MME/day. 	-
 Clinicians who decide to increase daily dose to ≥ 90 MME/day must carefully document that the risk and benefits were weighted, and benefits warrant the risk. 	
Face to face visits with the prescribing provider should occur at least every 3 months.	
Implement risk mitigation strategies when initiating chronic opioid	
analgesic therapy, and continue through the duration of therapy.	
4/20/18 23	
	1
Patient outcomes in dose reduction or discontinuation of long-term opioid therapy: a systematic review. Frank et al. <i>Ann Intern Med</i> Aug 2017	
Review of 67 studies examining 8 intervention categories	
 Many studies reported dose reduction, but rates of opioid discontinuation ranged widely across interventions and the overall quality of evidence was very low 	
Among 40 studies examining patients outcomes after dose reduction (very	
low overall quality of evidence), improvement was reported in pain severity, function, and quality of life	

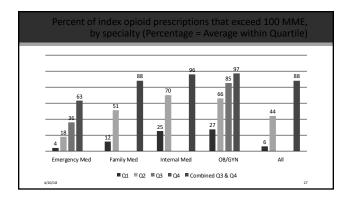
Taper or discontinue opioid therapy
Address tapering and discontinuing opioid therapy in advance of initiating therapy, and with every dose increase. Discuss with the patient tapering to a reduced dose or to discontinuation at least every 3 months.

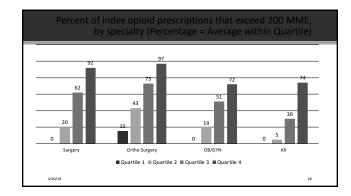
4/20/18

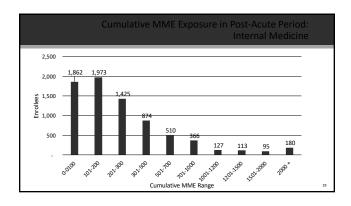
Minnesota Department of Human Services | mn.gov/dh

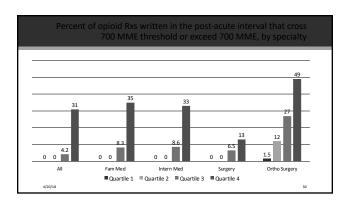
Opioid prescribing data within the Minnesota Health Care Programs

4/20/18 Minnesota Department of Human Services | Imago/dbs 26









	MHCP enrolled providers:
	Quality improvement review
	Opioid prescribing sentinel measures
	Annual provider report of prescribing behavior
	Quality improvement review
	4/20/18 Minnesota Department of Human Services mn. gov/dhs 31
	OPIP: Opioid prescribing sentinel measures (proposed)
	Index opioid prescribing rate (frequency)
2.	Rate of prescribing index opioid prescriptions over 100 MME or 200 MME (higher MME for surgical specialties)
3.	Percent of opioid prescriptions written in the post-acute interval that cross the 700
_	MME threshold or exceed 700 MME
4.	
5. 6	
6. 7	- · · · · · · · · · · · · · · · · · · ·
/.	Number of enrollees on chronic opioid therapy receiving opioids from 4+ prescribers
	4/20/18 Minnesota Department of Human Services mn.gov/dhs 32
	Provider report of prescribing behavior
	Provider report of prescribing beliavior
	Annual report of prescribing behavior, compared to anonymized peers
	Reports will be sent out electronically
	Individual prescriber data is subject to peer protected review
	 Providers whose prescribing exceed the quality improvement threshold will be required to undergo a quality improvement process
	Information will be shared with provider groups where the prescribed is affiliated
	Providers whose prescribing continually exceeds threshold or who show
	no improvement may be terminated from the MHCP programs

Draft version of prescriber	DEPARTMENT OF HUMAN SERVICES Interest of projects	
•	Your 2016 Prescribing Report **For OPWG Discussion OREX** Alters for man of purclet. Alters for man of purclet.	
reports	Agent of the Monocome hashful Care Program's registring influent to accome only and effectives care for the guidage, the registri transparence operated processing to the of other procession and complete completes an 2013 on 1900 MeV all admissioning dates date, the registric tests of the expense of the page processing quicks 10 plants agent agent agent and only processing contracts from the date of the other paged processing only the 10 plants agent	
	Your peer group was identified as family fraction, DNI created peer comparison groups based on the <u>primary teconomy</u> standard with your family fraction primary techniques standard with your familiar familiar primary and peer to provide tage is time consistent with your familiary larger groups and DNI value of the design.	-
	Percentage of enrollees prescribed an index opioid prescription	
	Family Paulina 5 5	
	Algorithm	
	Percent of index opioid prescriptions that exceed recommended dosage (300 MME)	
	-	
	Serily Produce 20	
	al produc	
	Number of opioid prescriptions you wrote within 6 weeks of an index opioid prescription that exceeded 700 eurnalative morphine milligram equivalence	
	You 20 Percent of enrolless prescribed High- Days Opinish among all enrolless on	
	Printing Care 9 All provides 9	
	Number of Number of enoties Number of enoties on	
	25 encoless precipited 12 encoless operation of colors of colors of colors operation operation operation of colors (enclosing year)	
4/20/18	Telephone 800-sox sox (Email: gls_spiciol@core.co.us Website: year.mis.co.core 34	
4-44-4		

Prescriber education campaign

- DHS is currently working with Weber Shandwick to develop an education campaign targeted to prescribers
- The primary goal is to develop consistent messages and language to use when talking to patients about pain and opioid use
- Campaign is being developed in collaboration with the statewide media campaign on opioids
- Campaign launch in early Winter 2018

4/20/18

Minnesota Department of Human Services | mn.gov/dhs

Summary

- Prevent progression to chronic opioid use
 - Appropriate opioid prescribing for acute and post-acute pain, when indicated
 - In emergency departments and clinics
- Maximize patient safety of chronic opioid use continues
 - $\bullet\,$ Optimal dosing, access to non-opioid the rapies, opportunities to taper
- Treatment for addiction
 - Expended MAT/OBOT

4/20/18

nesota Department of Human Services | mn.gov/dhs

QUESTIONS?	
222	
4/20/18 37	